Rotating telehandlers

Regulatory area: AU

ROTO50.26















Comfort: The best workplace



Exclusive comfort

An unprecedented design guarantees maximum functionality and comfort; grouping the information provided to the driver and the controls of the various systems and devices for optimal ergonomics. The reverse shuttle on the steering wheel is also present on the joystick.

Cab entry

To ensure simple and easy access to the cab, the door of Merlo telehandlers can be opened by up to 180°. In addition, the inside of the door is equipped with a large handrail to help the operator when getting inside and outside of the cab.

Air-conditioning

Developed according to automotive standards, cutting the warm-up and cool-down times in half compared to a conventional air conditioning system. The inlet vent is placed on the side of the cab, away from potential sources of dust and dirt, while inside there are 8 yents

Efficiency: Simpler and smarter



Transmission

In order to ensure a reduction in consumption and operating costs, Merlo telescopic handlers boast full electronic management of the transmission and engine, in order to minimise RPM and, consequently, fuel demand.

Steering Modes

The axles ensure the maximum steering angle to perform manoeuvres in tight spaces. Additionally, the operator can manage the steering of the machine with three different options according to the specific needs of the job.

Visibility

Merlo's improved visibility increases range of movement and safety for operators.

Performance: Everything at your fingertips



Transmission

The Merlo telehandlers have excellent braking capacity when the accelerator pedal is released, guaranteeing high torque to the wheels during material handling and transfers, as well as millimetric precision of movements when positioning the load.

Engines

All models feature a combustion engine in an original Merlo mounting layout, developed by Merlo with the invention of the panoramic visibility models, ensuring maximum accessibility to components in case of programmed and/or extraordinary maintenance.

Axles

The exclusively designed axles are manufactured and developed in-house by Merlo, and can be equipped with differential lock to ensure traction on any terrain, regardless of how unstable.

Safety: Not just feelings



Active safety

In order to remain fully compliant with regulations in frontal tipping prevention, Merlo handlers are equipped with features developed specifically to keep the operator safe from frontal tipping, without sacrificing performance, particularly of boom speed and lifting capacity.

Aerial work platform

The Merlo telehandlers can be configured with aerial work platform. This solution, complying with EN280 standard, assures an increased level of active and passive safety during work at heights, and enhances machine versatility.

Certified cab

All Merlo telehandlers have a metal structure above the glass roof on the outside of the cab to comply fully with FOPS Level II standard, the most stringent certification level in protecting the operator from falling objects.



1 - ASCS ROTO	The ASCS safety system: the ideal assistant! The system adjusts the speed and maximum extent of the movements based on the attachments in use, the load being handled and its position, thus eliminating the risk of overturning. Standard on the entire range with LS hydraulic system.
2 - TILTING CAB	Working in conditions of maximum visibility is a priority. The Merlo cab can be tilted up to 20° for comfort and ergonomics. Standard on all Roto S PLUS models.
3 - CONTINUOUS ROTATION	Continuous turret rotation allows full coverage of the work area with maximum freedom of movement. Standard on the "S" rotating telehandler range reaching heights above 19 m and on the "Splus" version.
4 - STABILISATION	Stabilising the machine is essential for safe working. Stabilisers remaining in the outline of the machine allow stabilisation even in the tightest spaces, while also ensuring excellent visibility when travelling. Standard on the entire range of Stabilised telehandlers.







Unladen weight (kg)

Maximum load capacity (kg)

Lift height (m)

Maximum reach (ft)

Lift height at max. load capacity (ft)

PERFORMANCE AND FEATURES

Reach at max. load capacity (ft)

Load capacity at max. lift height (lb)

Load capacity at max. reach (lb)

Boom side-shift (mm)

Frame levelling (%)

Boom section



Powertrain

Engine

Range/Cylinders

Engine power (kW/HP)

Anti-pollution technology

Reversible Fan

Maximum speed (mph)

Fuel tank capacity (gal)

AdBlue tank capacity (gal)

Hydrostatic transmission

EPD

Elctronic joystick

Axles

Reducers

Brakes

Automatic parking brake



Hydraulic pump

Delivery / pressure (bar-l/min)

Hydraulic oil tank capacity (gal)

Auxiliary hydraulic service on boom

Rear service line





Cab finishing

ASCS

FOPS II Cab

ROPS Cab

Controls

Tilting cab

Reverse shuttle



not

optional

Configuration

Hydropneumatic Suspension CS Merlo

Hydropneumatic Suspension BSS Merlo

Hydropneumatic Suspension EAS Merlo

Work lights on cab

Sun-shade in the cab Tac-lock

Pre-arrangement for aerial work platform

Two floating forks

Pedal Inching-Control

Permanent four-wheel drive

All wheel steering Three steering way

Standard tyres

OPT tyres

Hydraulically controlled stabilizers

Turret rotation

Hydraulic brakes (ton) PTO

3-point rear linkage



ROTO50.26SPLUSEE

17300 5000

25.9

23.1

9.7

7

2000

100

+/-12, +/-4

FPT NEF45

4500/4

125/170

Tier 2

40

150

STD

A portale

RR 700

A disco a secco





138+100 - 250/230

120



PREMIUM

Completo



Joystick elettronico



Dual reverse











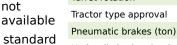




18-22.5

500/60-R22,5; 445/65-R22,5 Multiposizione

Continua




Dimensions

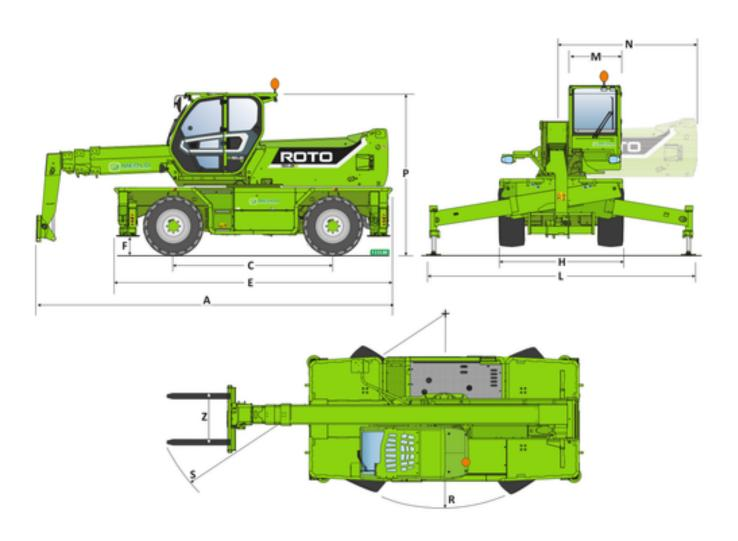


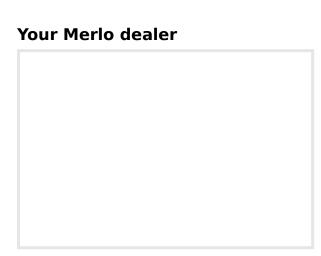
	ROTO50.26SPLUSEE
A - Lenght	7150
C - Wheelbase	3070
F - Ground clearence	370
H - Width	2430
M - Cabin width	1010
P - Height	3120
R - Turning radius at wheels	3850
S - Turning radius at forks	6310

Technical Details









MERLO S.P.A.

Via Nazionale, 9 12010 S. Defendente di Cervasca, (Cuneo) Italia Tel. +39 0171 614111

info@merlo.com www.merlo.com

